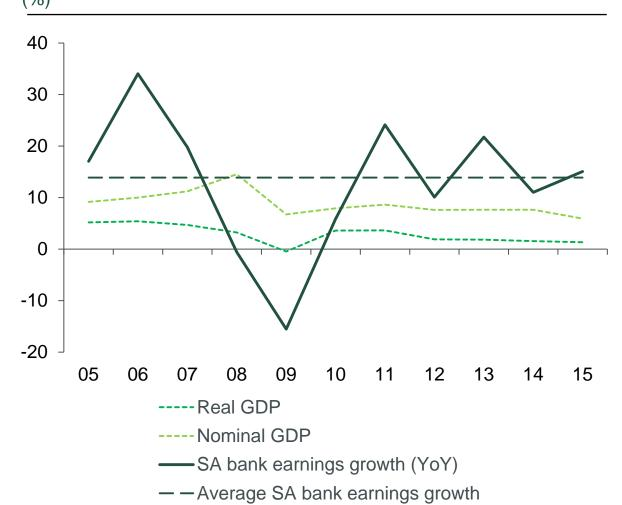


SA banks are facing a difficult macro environment, but collective action is being taken to simulate growth & employment







Business, government & labour working together to stimulate growth & employment

1 Preventing a sovereign credit ratings downgrade to below investment grade

2 Catalysing the growth of SMEs

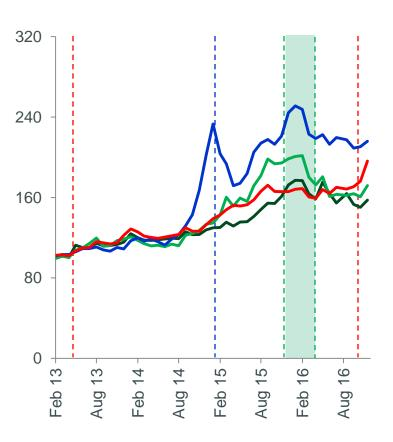
3 Identifying & highlighting sectoral investment opportunities & blockages

4 Address Youth unemployment

Volatility & uncertainty in currencies, bond yields, credit spreads reflects potential downgrade is partly discounted



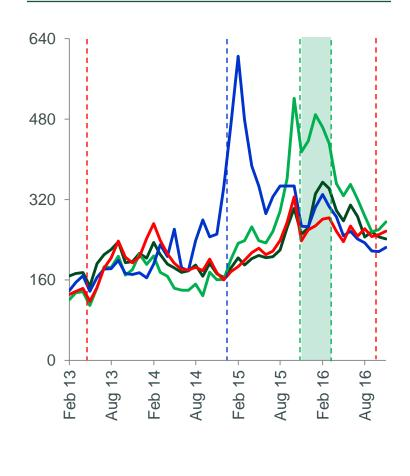




Bond yields (R186, %)



CDS spreads (5-year CDS, %)



S&P ratings: SA: BBB- | Brazil: BB | Russia: BB+ | Turkey: BB

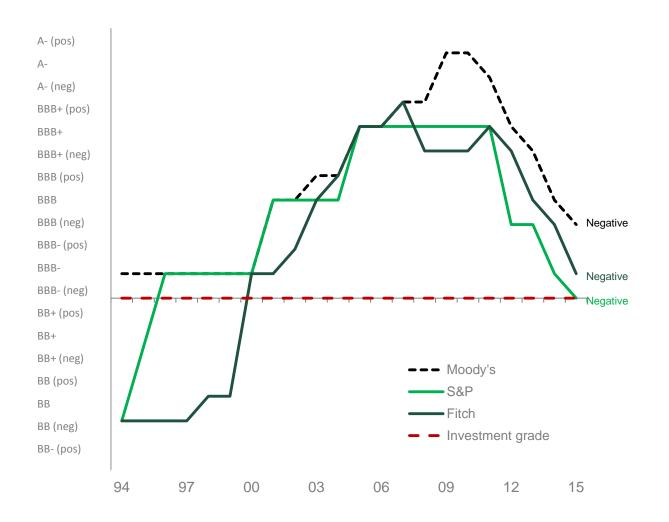
Date downgraded to junk: Brazil Russia | Turkey |

Source: Nedbank Group Economic Unit.

Implications of a potential SA sovereign downgrade



SA sovereign credit ratings



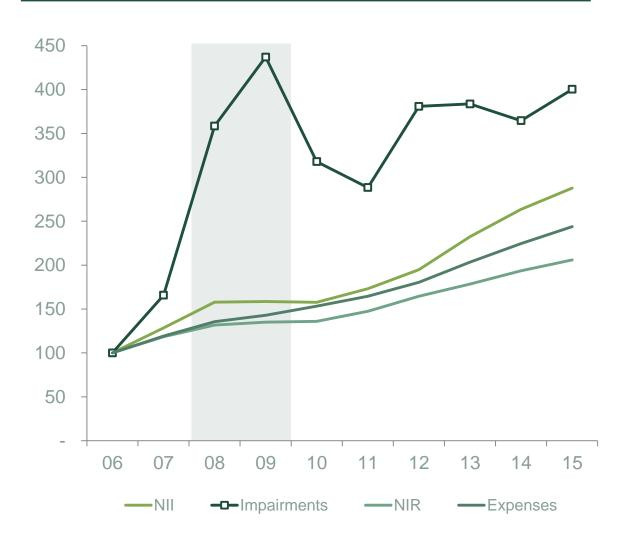
Implications of a SA sovereign downgrade

- Bond, CDS yields & foreign funding costs increase (but recover within 12 months)
- Property prices & JSE contract
- Rand weakens leading to inflationary pressures
- SARB responds through interest rate increases & interest servicing costs increase
- GDP declines (+0,2% currently forecast for 2016)
- Exports improve from weaker Rand, but demand remains weak
- Business working with government & labour to restore fiscal credibility

Developments during 2008/9 crisis



Key SA Bank profit drivers indexed to 100 (2006)



What happened in the 2008/9 crisis?

Impairments spiked (mostly driven by home loans) but recovered in Y+2

Initial endowment benefit, eroded by slower advances growth

Expense growth slowed to c50% of pre-stress levels

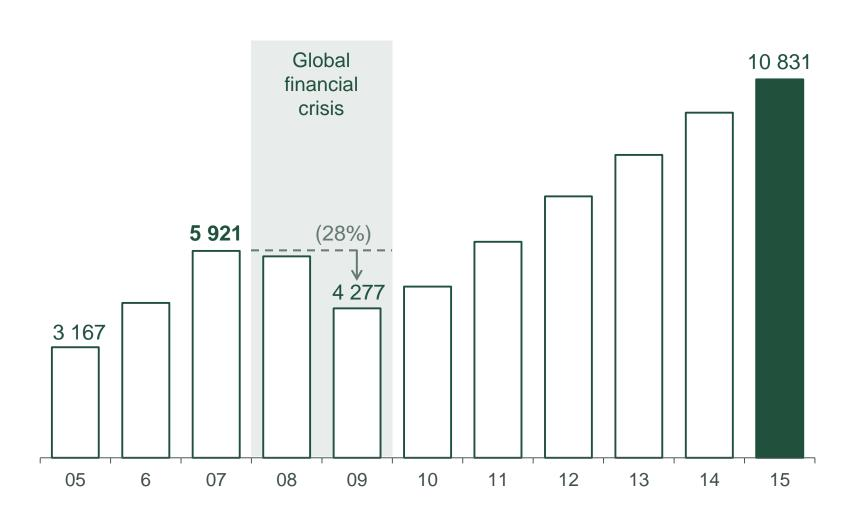
Revenue growth declined to almost 0%

RWA growth slowed from weak credit growth, assisting CET 1

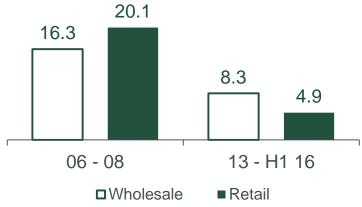
Nedbank Group in a strong position



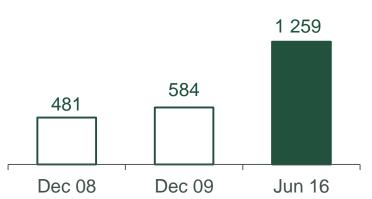
Headline earnings (Rm)



Loan growth (CAGR %)



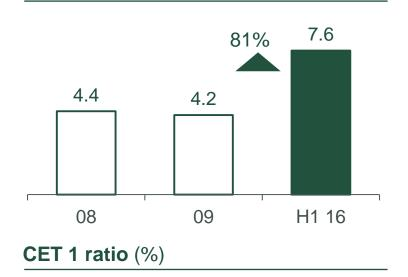
Endowment benefit for 1% change in interest rates (Rm)

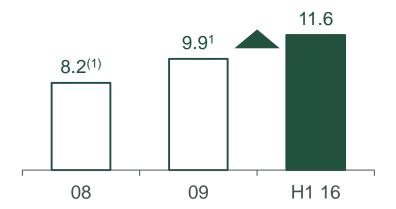


Nedbank Group in a strong position

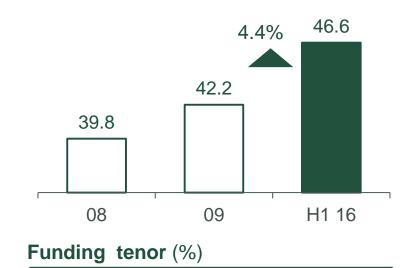


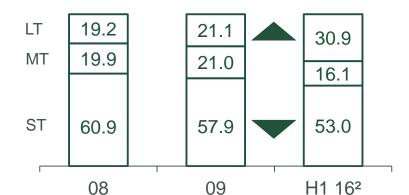
Number of clients (m)



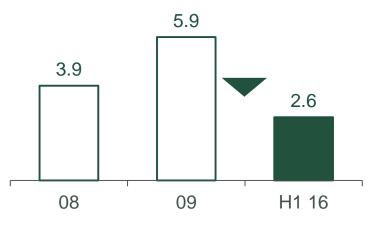


NIR income contribution (%)

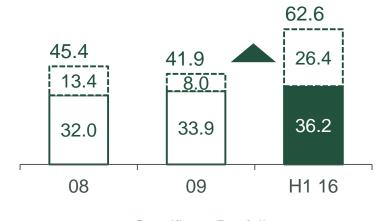




Defaulted advances (%)



Coverage (%)

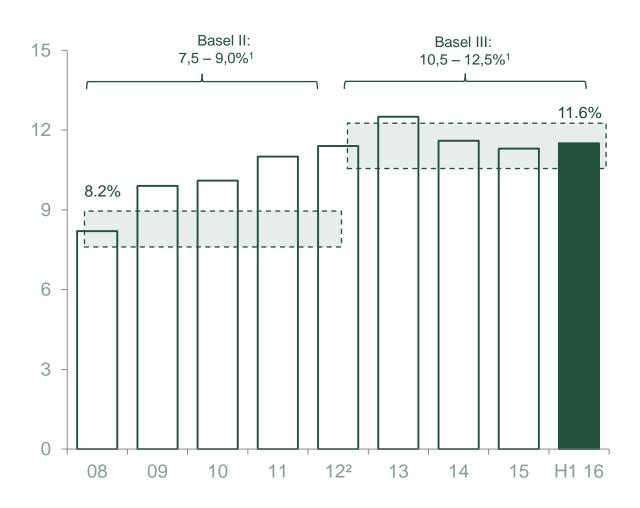


■Specific 「Portfolio

Well capitalised – expecting limited negative impact on CET1 if SA was to be downgraded to sub-investment grade



Common equity tier 1 ratios (%)



Key potential industry stress points

- CARs improve initially driven by lower credit growth resulting in lower RWA & higher endowment income
- Later on, reduced headline earnings impact CARs adversely
- Ratings migration if PDs & dLGDs increase more than offset the impact of lower credit growth
- Capital issuances likely to price up
- Cost of equity increases in line with long bond yields & equity risk premium

Positioning & actions taken

- Extensive stress testing reflect all CARs remain above regulatory minima in stress scenarios
- CARs strengthened from 8.2% in 2008 to 11.6% at June 2016
- Optimisation of RWA, though limited
- Well diversified capital structure taking into account all available capital instruments

^{1:} Internal target ranges

^{2.} Basel II.5 common equity tier 1

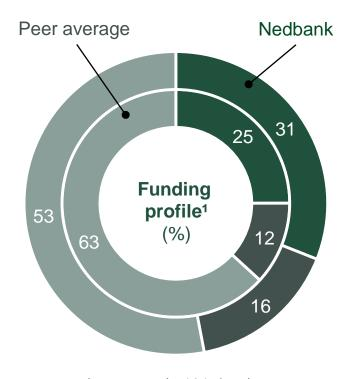
Funding position – Impact of a SA sovereign downgrade to subinvestment grade manageable



Funding contribution & downgrade impact funding mix (%)

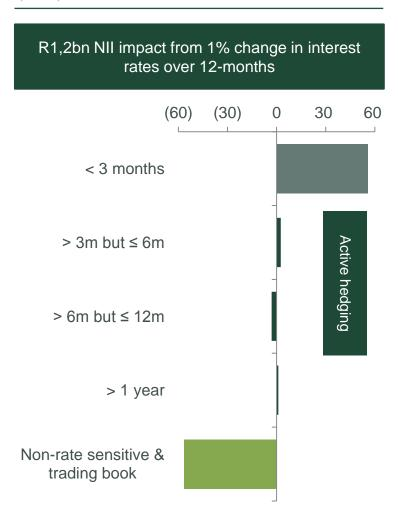
Funding Funding Sources Base Mix 19% Households Limited impact closed domestic market Commercial 26% Reprice marginally 39% Wholesale Reprice on new 8% **Capital Markets** issuances Matched to US\$ Foreign – asset lending – no 7% material impact matched Reprice on Foreign – general contractual 1% repricing date funding pool Volume 100% weighted Total

Funding duration > industry average (%)



- Long term (> 181 days)
- Medium term (32 180 days)
- Short term (0 31 days)

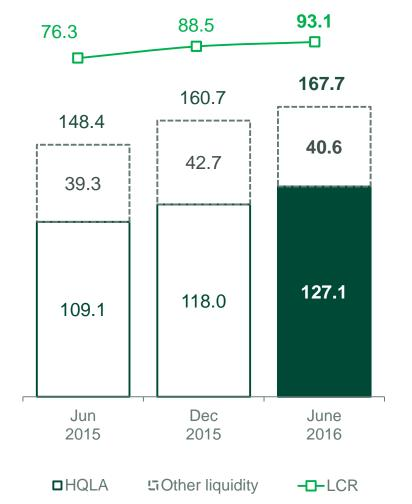
Interest rate sensitivity (Rbn)

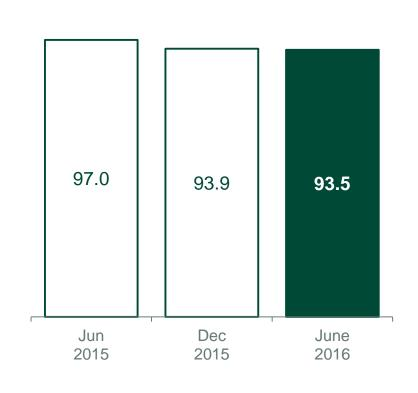


Strong deposit & funding growth in Basel III – friendly categories

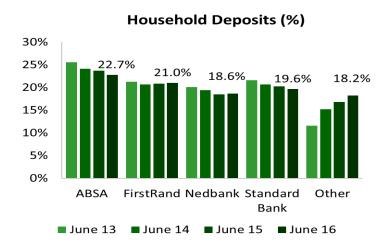


Total sources of quick liquidity, Total HQLA (Rbn) & LCR (%) Loan-to-deposit ratio (%)

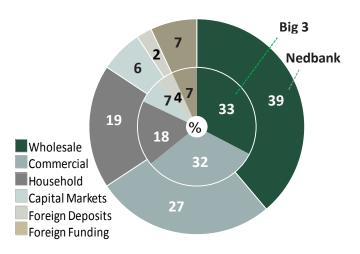




BA 900 market share & funding mix (%)

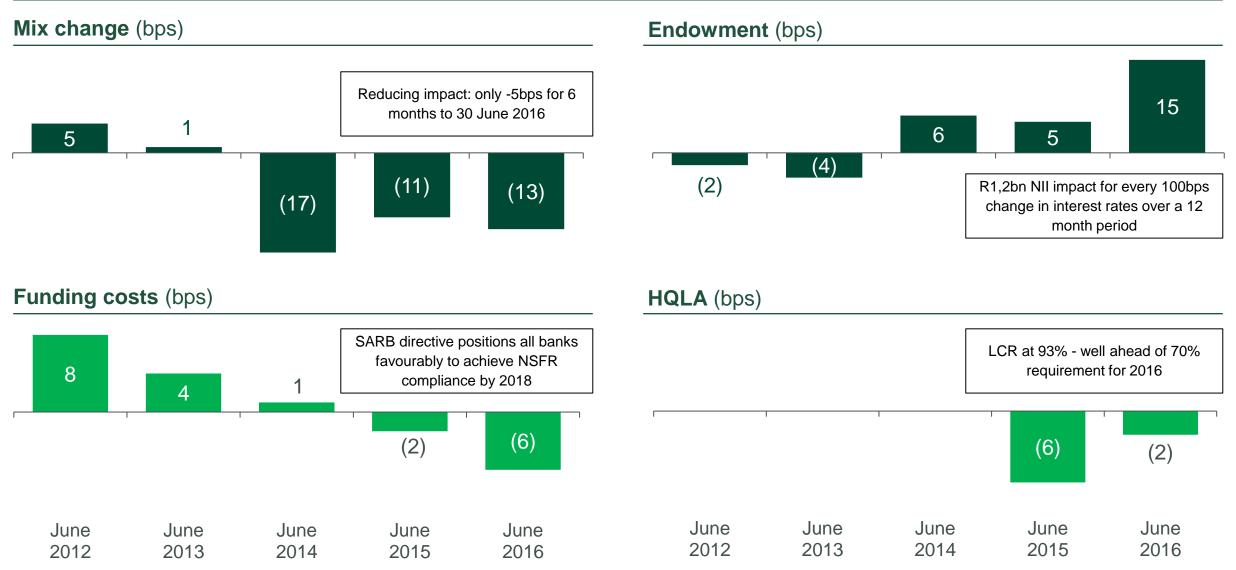


Nedbank vs Big 3 funding mix



Net interest margin driven by asset mix change & endowment over time with increasing impact from Basel III requirements

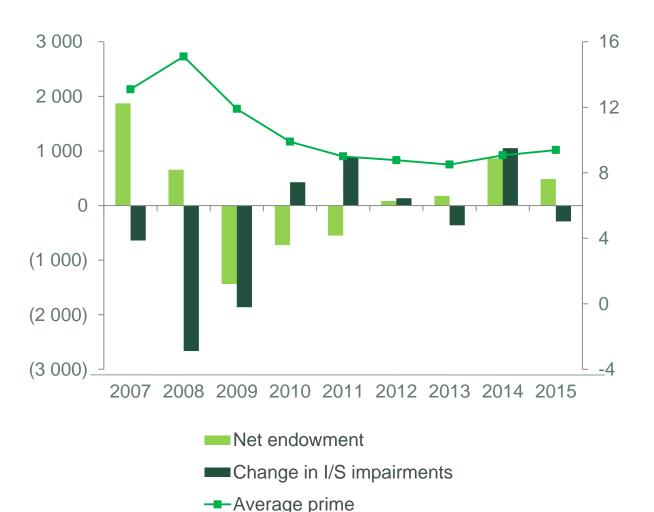




Endowment, a natural hedge to impairments



Endowment vs impairments (Rm)



Managing interest rate risk

- Natural net income hedge between endowment & impairment sensitivity
 - Impairments lag interest rate movements & reviewed on an ongoing basis
 - Continue to monitor net income hedge & will respond accordingly
- Balance-sheet strategies, including hedging activities employed to align repricing of assets & liabilities across the curve
- Residual risk after hedging consists of net endowment position & short-term reprice risk between Prime & JIBAR resets

Improved asset quality through selective origination

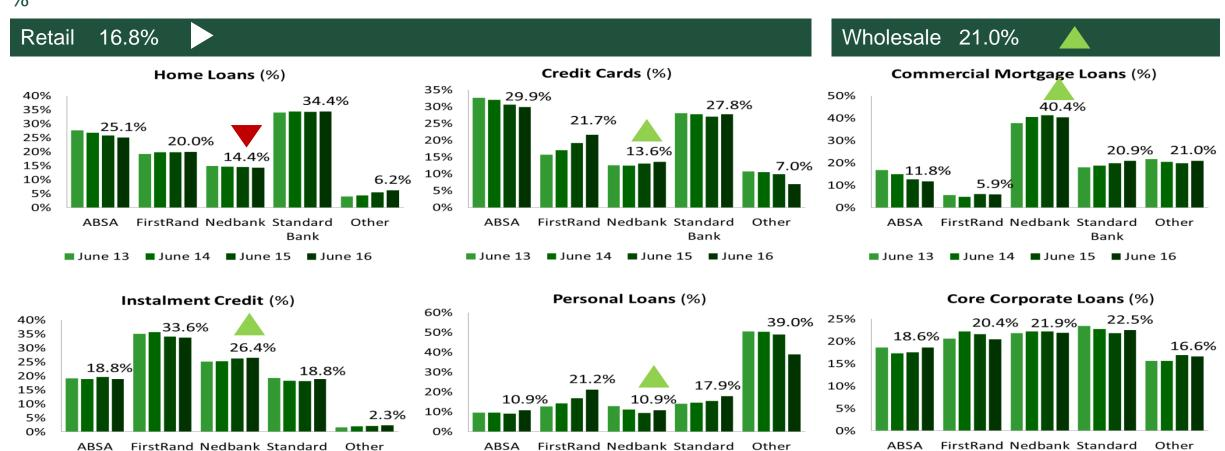
Bank

■ June 14 ■ June 15 ■ June 16



BA 900 market share

%



Bank

■ June 14 ■ June 15 ■ June 16

Bank

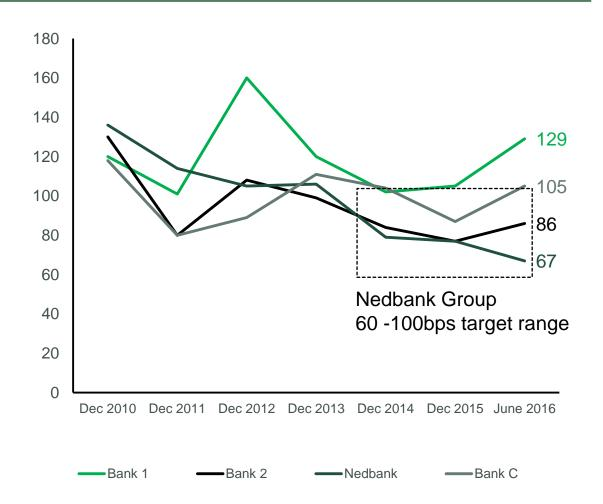
■ June 14 ■ June 15 ■ June 16

Improved asset quality driving lower cost of risk



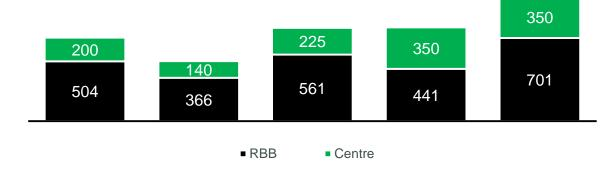
Credit loss ratio

bps



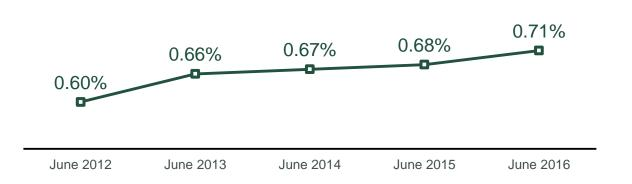
Overlays & central provision

Rm



Portfolio coverage

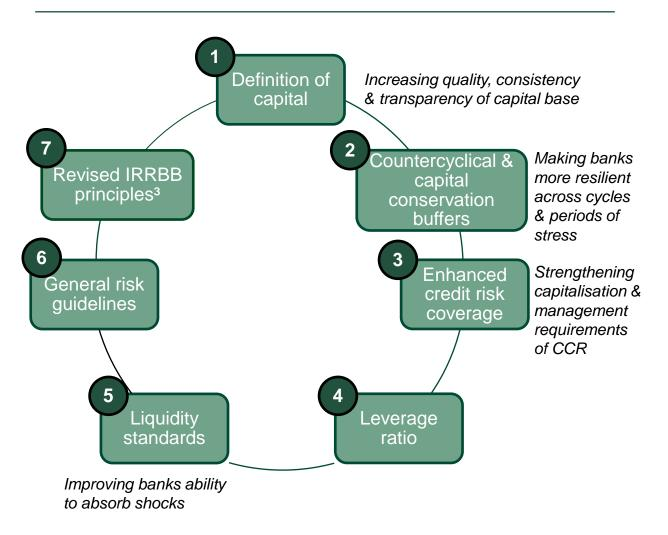
Rm



Basel III areas of reform & impact



Specific areas of reform



Impact on balance sheets

LCR

Required¹: 100%

Nedbank: 93%

Leverage

Required¹: 25 times
Nedbank:

15.7 times

NSFR

Required¹: 100%

Nedbank: >100%

Required¹:

SA WIP

Capital floors

Liquidity Capital

CET1

Required¹: 7.5%²


Nedbank: 11.6%

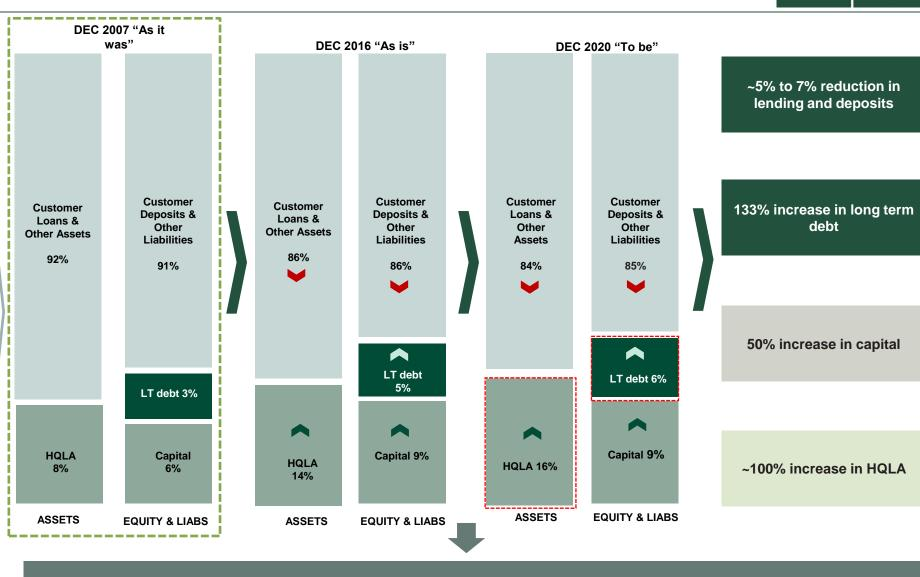
TLAC= LAC + FLAC Required¹:

SA WIP

Balance sheet shape change to end state Basel 3 compliance








LOWER ABSOLUTE RETURNS BUT NOT NECESSARILY ON A RISK ADJUSTED BASIS!

South Africa's Proposed Resolution Framework Released for Comment



- NT/ SARB / FSB released white paper on "Strengthening South Africa's Resolution Framework for Financial Institutions" in August 2015.
- Draft Special Resolution Bill expected to be released late 2016 / early 2017 with a finalised bill being enacted in 2017.
- Resolution framework for financial institutions has introduced & / or confirmed the following:
 - Establishment of a Resolution Authority (SARB) specifically responsible for managing the resolution of a financial institution
 - The creation of a **Deposit Guarantee Scheme (DGS)**
 - Detailed DGS paper scheduled for release late 2016 / early 2017
 - The introduction of the Bail-in-Concept
 - Bail-in defined as any process outside liquidation that has the effect of allocating losses to liability holders & shareholders, for the purpose of increasing the capital ratio of the institution, is envisaged to take place through either contractual or statutory bail-in, depending on circumstances
 - Establishment of the No-Creditor-Worse-Off (NCWO) rule
 - o The NCWO rule aims to ensure that no creditor is worse of in resolution than in normal liquidation
 - To adhere to NCWO rule, the sequence in which creditors are bailed-in should respect the hierarchy of creditor claims in liquidation
 - The possible introduction of the total loss-absorbing capacity (TLAC) principle
 - The regulatory framework requires regulated institutions to hold loss-absorbing capital (LAC), such as regulatory capital, as well as first loss after capital (FLAC), which collectively makes up TLAC.



South Africa's Proposed Resolution Framework



Remaining points being debated include the following:

PONV and POR:

- SARB / NT have indicated that perhaps PONV & POR must be a single point as this will address the principle of No Creditor Worse off (NCWO)
- They may retain both definitions (PONV for Basel 3 and POR for resolution) but they will amount to the same single point
- SARB / NT has not provided feedback on whether non Basel 3 compliant pref's would qualify as regulatory capital as a result of PONV = POR

Creditor Hierarchy:

- The proposed creditor hierarchy is presented graphically on the right
- Uncovered deposits / Senior unsecured debt / NCD's will represent 1 tranche & rank pari passu
- FLAC instruments should have a minimum initial tenor of 12 months & should not be redeemable before maturity. A bank cannot make a secondary market in its own FLAC instruments
- No details were given re size of FLAC or over what period FLAC would be phased-in
- Non B3 compliant AT1 & Tier 2 can qualify as FLAC
- The statutory creditor hierarchy will always override contractual creditor hierarchy in resolution i.e. statutory creditor hierarchy always trumps contractual creditor hierarchy if in conflict

Deposit Insurance:

- Deposits covered up to a limit of R100k
- Banks to be levied a premium
- No specifics were shared in terms of the size of the premium
- A deposit insurance document will be released shortly

Creditor Hierarchy

Secured Creditors (Repo's / Covered bonds)

Preferred Creditors
(in line with insolvency Act, e.g. Tax, Staff

entitlements, trade creditors)

Covered deposits

(Covered through Deposit Insurance)

Uncovered deposits

Senior unsecured debt instruments

NCDs

FLAC

(First loss after capital, effectively Tier 3)

Absorbing Capacity (TLAC)

Total Loss

Regulatory Capital
Tier 2 regulatory Instruments
Additional Tier 1
CET1

Regulatory risk – Basel III update on transitional work



TLAC

- Minimum overall requirement 18% of RWA & long rollout timeframe for emerging market G-SIBs
- SARB expected to introduce First Loss After Capital (FLAC), scheduled to be enacted in 2017

RWA

- Introduction of capital floor based on standardised approach
- Implementation of new standardised approach for credit risk

Strong resistance from EU regulators against implementation

Fundamental review of the trading book

Step-in risk

 Sets out primary & secondary indicators for identifying unconsolidated entities where significant 'step-in-risk' exists

Capital buffers

- Capital conservation (0.625% 2.5%)
- Countercyclical buffer (0% 2.5%)

Currently being phased in at 0.625% p.a. with countercyclical buffer at 0%

Overview of South Africa Regulatory Requirements



Overview

- Basel III in South Africa was implemented on 01-Jan-2013 through the Guidance Note 9/2012 and later updated by the Directive 5 /2013: Capital framework for South Africa based on the Basel III framework
- The regulations establish minimum capital requirements and the various tiers in capital including buffer requirements:
 - Minimum Capital Requirements:
 - □ CET1: 4.5%
 - □ Tier 1: 6.0%
 - □ Total Capital: 8.0%
 - Systemic risk add-on
 - □ Total Pillar 2A requirement of 1.75% for 2016; that will decrease depending on D-SIB requirement¹
 - Bank specific Pillar 2B add-on
 - Total Pillar 2B bank specific requirement will remain the same as what it was during 2013 (not publicly disclosed) unless the regulator advises otherwise
 - D-SIB buffer: 0-2.5%1 phased in from 1 January 2016
 - Capital Conservation Buffer: 2.5% phased in from 1 January 2016
 - Counter-cyclical Buffer: 2.5% (if imposed) phased in from 1 January 2016
- On 31-Dec-2015, the Bank for International Settlement deemed South African regulations to be compliant with all 14 components of the Basel III framework

| Phasing in of Capital Requirements | | | | | | |
|------------------------------------|-------|-------|-------|-------|-------|--------|
| | 2014 | 2015 | 2016 | 2017 | 2018 | 2019 |
| Minimum + Pillar 2A | | | | | | |
| CET1 | 5.5% | 6.5% | 6.25% | 6.0% | 5.5% | 5.0% |
| Tier 1 | 7.0% | 8.0% | 7.5% | 7.25% | 7.0% | 6.750% |
| Total Capital | 10.0% | 10.0% | 9.75% | 9.5% | 9.25% | 9.0% |

| Buffers | | | | |
|-------------------------------------|--------|-------|--------|------|
| D-SIB Phase-in | 25% | 50% | 75% | 100% |
| Capital Conservation Buffer | 0.625% | 1.25% | 1.875% | 2.5% |
| Countercyclical Buffer ² | 0.625% | 1.25% | 1.875% | 2.5% |

Source: SARB

¹ From 1 January 2016 systemic risk add on adjusted for D-SIB requirements. The aggregate requirement for Pillar 2A and D-SIB will not exceed 2% for CET1, 2.5% Tier 1 and 3.5% Total Capital. Pillar 2A could range from 0.5%-2.0%.

² If imposed.

³ Excluding any Pillar 2B buffer (not disclosed)

Overview of South African Tier 2 Requirements



| Matur | ity? | At least five years | | | |
|--|------------|---|--|--|--|
| Ranking? | | Senior to equity and AT1 | | | |
| Callable at the Issuer Discretion? | When? | On year 5 (or more) | | | |
| | Conditions | Subject to the Registrar approval, the bank nor the controlling company shall create any expectation that such call will be exercised and the bank or the controlling company (i) replaces the called instrument with capital of similar or better quality or (ii) demonstrates to the satisfaction of the Registrar that its capital position shall be well above the relevant specified minimum capital requirements after the call option is exercised | | | |
| Coupon Step-up / Increase in Credit Spread | Allowed? | Bullet: Not applicable Callable: Not allowed | | | |
| | Mechanism | Bullet: Not Applicable Callable: Coupon would reset every 5 years (starting with the first call date) based on the original credit spread and the prevailing benchmark (e.g. mid swaps) | | | |
| Distribu | utions | Must pay distributions No coupon deferability | | | |
| | | Contractual approach: | | | |
| Non-Viability | | At the option of the Registrar, the instrument should be either written-off or converted into the most subordinated form of equity, upon the occurrence of the Trigger Event | | | |
| | | Trigger Event: the earlier of (i) a decision that a write-off, without which the bank or controlling company would become non-viable, is necessary, as determined by the Registrar or (ii) the decision to make a public section injection of capital, or equivalent support, without which the bank or controlling company would have become non-viable, as determined by the Registrar | | | |
| | | Statutory approach: the Terms & Conditions of the instruments can state that once the statutory legislation for the South African recovery and resolution regime becomes enforceable, it then replaces the contractual terms and conditions | | | |
| Going C Loss Abs | | ■ None | | | |

Source: SARB

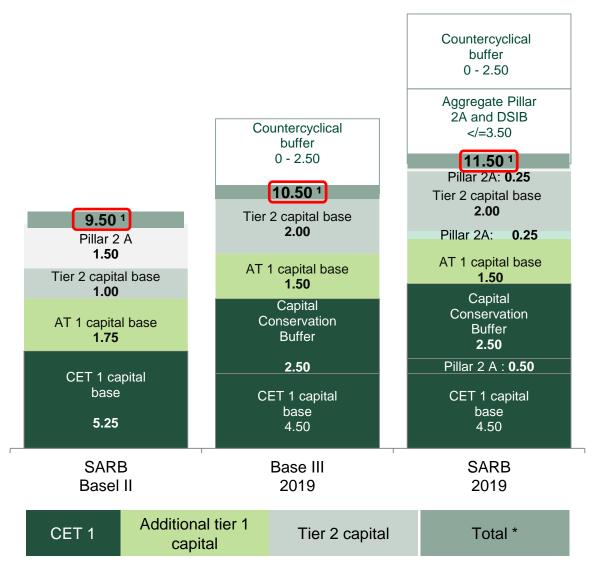
Overview of South African AT1 Requirements



| Matı | urity? | ■ Perpetual |
|-------------------------------------|---|---|
| Ran | king? | ■ Senior only to equity |
| | When? | ■ On year 5 (or more) |
| Callable at the Issuer Discretion? | Conditions | ■ Subject to the Registrar approval, the bank nor the controlling company shall create any expectation that such call will be exercised and the bank or the controlling company (i) replaces the called instrument with capital of similar or better quality or (ii) demonstrates to the satisfaction of the Registrar that its capital position shall be well above the relevant specified minimum capital requirements after the call option is exercised |
| Coupon Step- | Allowed? | ■ Not allowed |
| up / Increase in Credit Spread | Mechanism | ■ Coupon would reset every 5 years (starting with the first call date) based on the original credit spread and the prevailing benchmark (e.g. mid swaps) |
| Distributions | Restrictions Around Coupon Payments | Cancellation of a discretionary payment shall not constitute an event of default The relevant bank or controlling company shall have full access to cancelled payments to meet any relevant obligation as it falls due Paid out of distributable reserves, such as retained earnings Subject to regulatory approval |
| | Dividend Stopper | Allowed Any cancellation of a distribution or payment of dividend shall not impose any restriction on the bank or controlling company, except in relation to a distribution to holders of more deeply subordinated shares or instruments |
| Non-Viability | | ■ Contractual approach: |
| | | At the option of the Registrar, the instrument should be either written-off or converted into the most subordinated form of equity, upon the occurrence of the Trigger Event |
| | | Trigger Event: the earlier of (i) a decision that a write-off, without which the bank or controlling company would become non-viable, is necessary, as determined by the Registrar or (ii) the decision to make a public section injection of capital, or equivalent support, without which the bank or controlling company would have become non-viable, as determined by the Registrar |
| | | Statutory approach: the Terms & Conditions of the instruments can state that once the statutory legislation for the South African recovery and resolution regime becomes enforceable, it then replaces the contractual terms and conditions |
| Going Concern Loss Absorption | Mechanism | ■ Equity accounted instruments: not required |
| | | ■ Liability accounted instruments: write-down or equity conversion at the Trigger Level |
| | Trigger Level | ■ Equity accounted instrument: not applicable |
| | | ■ Liability accounted instruments: The earlier of non-viability (see above) and 5.875% CET1 |

Capital requirements & buffers results in increased levels, quality & cost of capital





Implications for Capital

- Stronger focus on Common Equity Tier 1 capital, being the most loss absorbent form of capital
- Capital instruments must be loss absorbent under both going & gone concern scenarios
- Additional capital buffers introduced
- Phase-out timelines on existing capital
- Phase-in timelines for new requirements

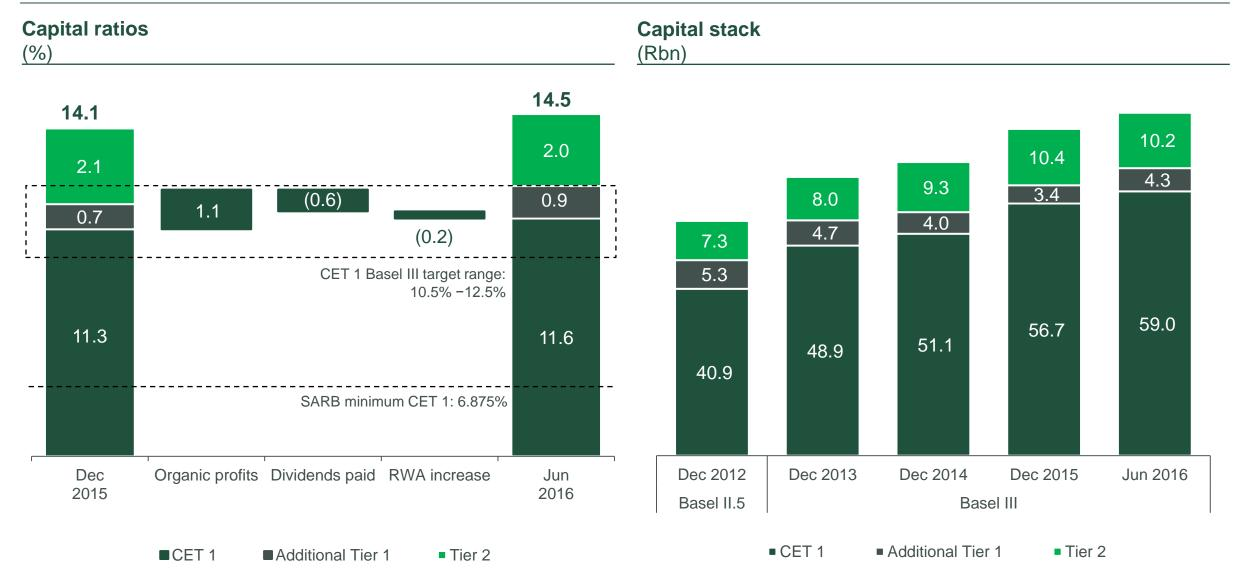


Increased levels & quality of capital

Increased cost of capital

Capital well positioned for Basel III regulatory environment



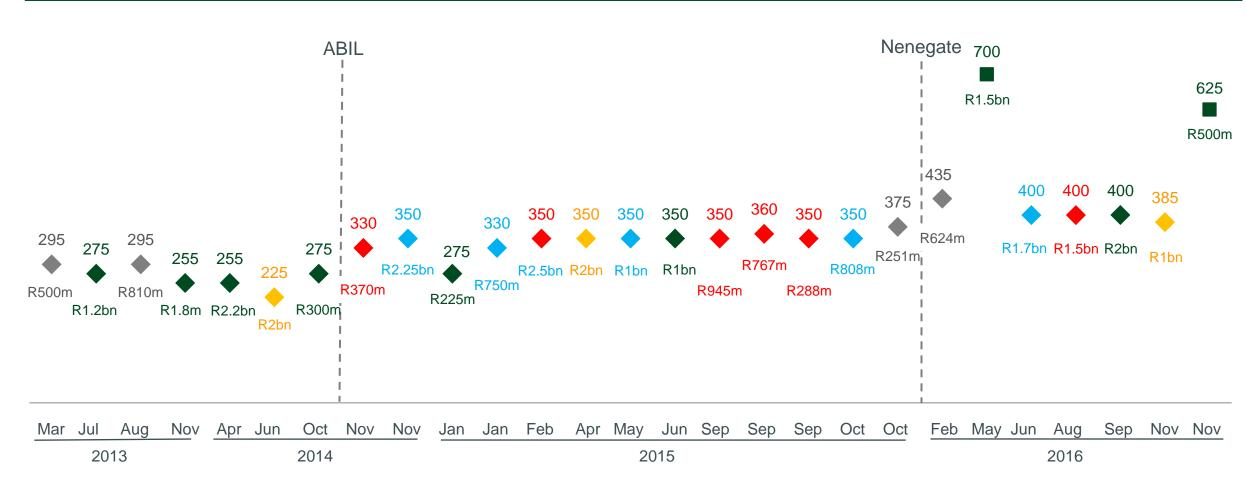


SA capital market – increasing cost of debt



Tier 2 & Additional Tier 1 debt issuance pricing

(bps)

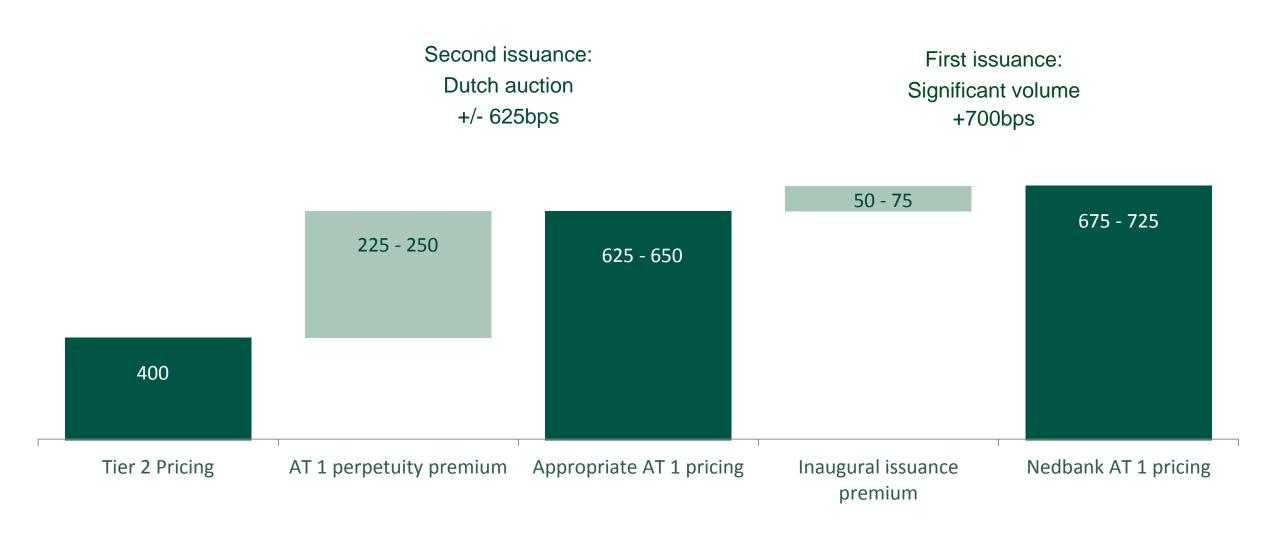




Additional Tier 1

Nedbank Additional Tier 1 pricing reflects good demand





Contact us



Nedbank Group

www.nedbank group.co.za

Nedbank Group Limited

Tel: +27 (0) 11 294 4444

Physical address

135 Rivonia Road

Sandown

2196

South Africa

Nedbank Investor Relations

Head of Investor Relations

Alfred Visagie

Direct tel: +27 (0) 11 295 6249

Cell: +27 (0) 82 855 4692

Email: AlfredV@nedbank.co.za

Investor Relations Consultant

Penny Him Lok

Direct tel: +27 (0)11 295 6549

Email: PennyH@nedbank.co.za

Disclaimer

Nedbank Group has acted in good faith and has made every reasonable effort to ensure the accuracy and completeness of the information contained in this document, including all information that may be defined as 'forward-looking statements' within the meaning of United States securities legislation.

Forward-looking statements may be identified by words such as 'believe', 'anticipate', 'expect', 'plan', 'estimate', 'intend', 'project', 'target', 'predict' and 'hope'.

Forward-looking statements are not statements of fact, but statements by the management of Nedbank Group based on its current estimates, projections, expectations, beliefs and assumptions regarding the group's future performance.

No assurance can be given that forward-looking statements will prove to be correct and undue reliance should not be placed on such statements.

The risks and uncertainties inherent in the forward-looking statements contained in this document include, but are not limited to: changes to IFRS and the interpretations, applications and practices subject thereto as they apply to past, present and future periods; domestic and international business and market conditions such as exchange rate and interest rate movements; changes in the domestic and international regulatory and legislative environments; changes to domestic and international operational, social, economic and political risks; and the effects of both current and future litigation.

Nedbank Group does not undertake to update any forward-looking statements contained in this document and does not assume responsibility for any loss or damage whatsoever and howsoever arising as a result of the reliance by any party thereon, including, but n limited to, loss of earnings, profits, or consequential loss or damage.†